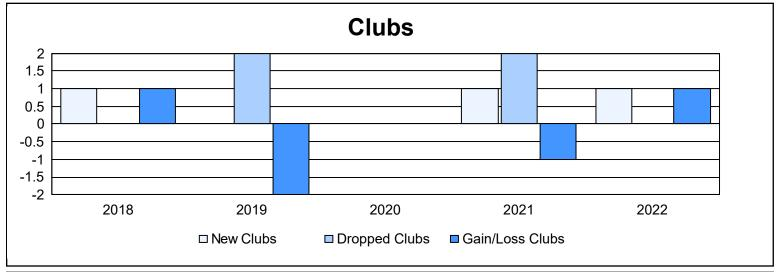
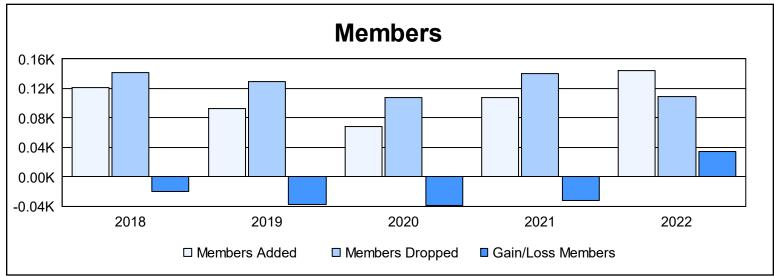
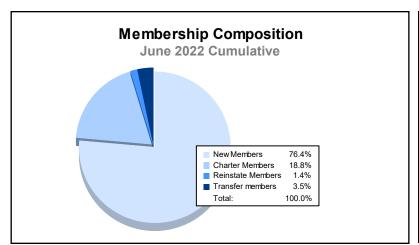
District 14 C

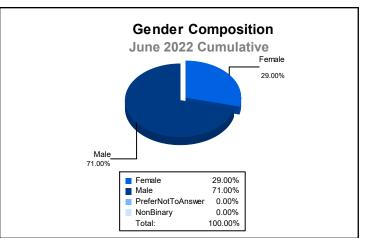
As of June 2022 Cumulative

Year	New Clubs	Dropped Clubs	Gain/ Loss Clubs	New Members	Charter Members	Reinstate Members	Transfer Members	Total Member Added	Total Members Dropped	Gain/ Loss Members
2017-2018	1	0	1	89	26	3	3	121	141	-20
2018-2019	0	2	-2	76	7	4	6	93	130	-37
2019-2020	0	0	0	55	2	5	7	69	108	-39
2020-2021	1	2	-1	59	40	5	4	108	140	-32
2021-2022	1	0	1	110	27	2	5	144	109	35
Average	1	1	0	78	20	4	5	107	126	-19









MBR0065 Page 2 of 2 9/12/2022 2:34:20PM